

DESCRIPTION

The A4006 is a single lithium battery charge indicator chip, using CMOS process to achieve, small size and ease of installation of portable products.

The A4006 with built-in comparator and feedback loop, to materialize the detection of the four voltage point. By the internal trimming technology, you can ensure that the voltage detection accuracy of ±1 %. The output using OPENDRAIN structure, ease of customer use IO ports or LED indication.

The A4006 is available in SOT-26 package.

ORDERING INFORMATION

Package Type	Part Number		
SOT-26	ГС	A4006E6R	
SPQ: 3,000pcs/Reel	E6	A4006E6VR	
Note	V: Halogen free Package		
	R: Tape & Reel		
AiT provides all RoHS products			

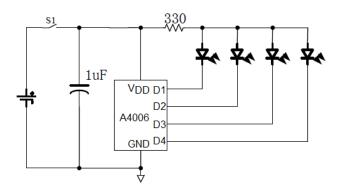
FEATURES

- Ultra-low current consumption:<10uA
- Built in 4-way comparator, the detection of the four voltage point
- The internal comparator with reasonable hysteresis, is easy to charge and discharge instructions.
- High-precision detection voltage±1%
- Available in SOT-26 Package

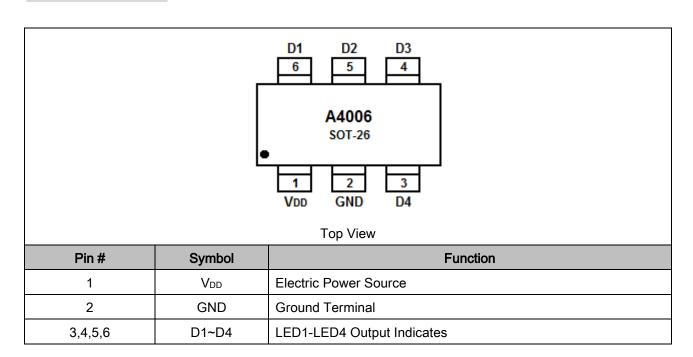
APPLICATION

- Mobile Power
- LED flashlight
- Portable electronic devices

TYPICAL APPLICATION



PIN DESCRIPTION



ABSOLUTE MAXIMUM RATINGS

Vcc, Power Supply Voltage	Vss-0.3V ~ Vss+7V
V _{D1} -V _{D4} , D1-D4 Pressure-Proof	V_{SS} -0.3 $V \sim V_{CC}$ +0.3 V
I _{D1} -I _{D4} , D1-D4 Output Current	30mA

Stress beyond above listed "Absolute Maximum Ratings" may lead permanent damage to the device. These are stress ratings only and operations of the device at these or any other conditions beyond those indicated in the operational sections of the specifications are not implied. Exposure to absolute maximum rating conditions for extended periods may affect device reliability.



ELECTRICAL CHARACTERISTICS

T_A=25°C, unless specifically designated

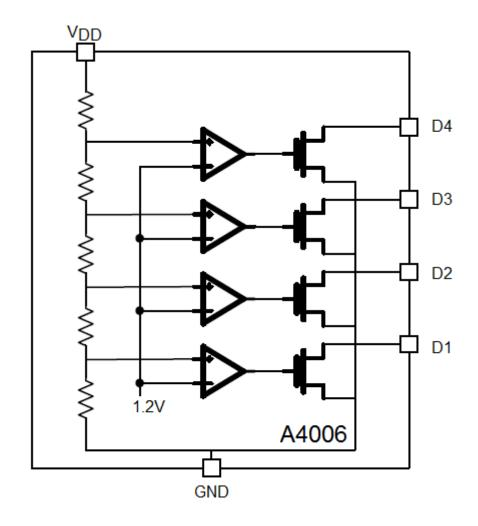
Parameter	Symbol	Conditions	Min.	Тур.	Max.	Unit
Input Supply Voltage	Vcc		2	-	6.5	V
Output Current	I _{Dx}	V _{CC} =3.5V	2	5	10	mA
Quiescent Operating Current	I _{SS}	V _{CC} =4.5V	5	8	10	uA
V _{D4} rising detect voltage	V_{D4R}	Vcc rising	1	3.87	ı	
V _{D4} falling detect voltage	V_{D4D}	Vcc falling	-	3.8	-	
V _{D3} rising detect voltage	V _{D3R}	V _{CC} rising	-	3.7	-	
V _{D3} falling detect voltage	V _{D3D}	Vcc falling	1	3.64	1	V
V _{D2} rising detect voltage	V_{D2R}	V _{CC} rising	-	3.55	-	V
V _{D2} falling detect voltage	V_{D2D}	V _{CC} falling	-	3.50	-	
V _{D1} rising detect voltage	V _{D1R}	Vcc rising	-	3.4	-	
V _{D1} falling detect voltage	V_{D1D}	Vcc falling	1	3.1	1	

LED STATE

BAT VOLTAGE RANGE (V)	V _{D1}	V _{D2}	V _{D3}	V _{D4}
3.87~4.2	ON	ON	ON	ON
3.7~3.87	ON	ON	ON	OFF
3.55~3.7	ON	ON	OFF	OFF
3.4~3.55	ON	OFF	OFF	OFF
Below 3.4	OFF	OFF	OFF	OFF



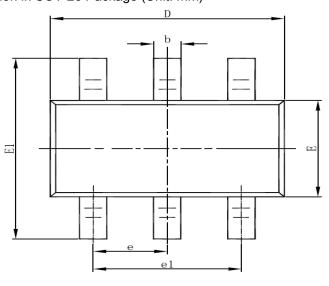
BLOCK DIAGRAM

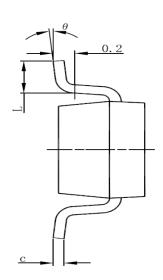


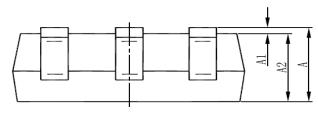


PACKAGE INFORMATION

Dimension in SOT-26 Package (Unit: mm)







Symbol	Millimeters		Inches		
	Min	Max	Min	Max	
А	1.050	1.250	0.041	0.049	
A1	0.000	0.100	0.000	0.004	
A2	1.050	1.150	0.041	0.045	
b	0.300	0.500	0.012	0.020	
С	0.100	0.200	0.004	0.008	
D	2.820	3.020	0.111	0.119	
Е	1.500	1.700	0.059	0.067	
E1	2.650	2.950	0.104	0.116	
е	0.950(BSC)		0.037(BSC)		
e1	1.800	2.000	0.071	0.079	
L	0.300	0.600	0.012	0.024	
θ	0°	8°	0°	8°	



IMPORTANT NOTICE

AiT Semiconductor Inc. (AiT) reserves the right to make changes to any its product, specifications, to discontinue any integrated circuit product or service without notice, and advises its customers to obtain the latest version of relevant information to verify, before placing orders, that the information being relied on is current.

AiT Semiconductor Inc.'s integrated circuit products are not designed, intended, authorized, or warranted to be suitable for use in life support applications, devices or systems or other critical applications. Use of AiT products in such applications is understood to be fully at the risk of the customer. As used herein may involve potential risks of death, personal injury, or server property, or environmental damage. In order to minimize risks associated with the customer's applications, the customer should provide adequate design and operating safeguards.

AiT Semiconductor Inc. assumes to no liability to customer product design or application support. AiT warrants the performance of its products of the specifications applicable at the time of sale.