



Features

- 2016 size, 0.90mm high ultra miniature and light weight SMD TCXO.
- Low voltage operation and low phase noise.
- Temperature Stability: ±0.5ppm~±2.0ppm.
- Automatic mounting and reflow soldering.
- Voltage Control Function Available.
- Applications: GPS, WiMax, Cellular, Wireless communications, Smart Phone, etc.
- Single package structure.





Electrical Specifications

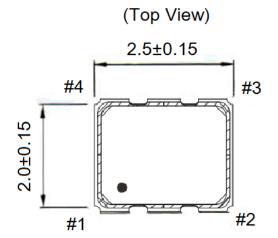
	Туре	SMD 2016 TCXO	
Output Type		Clipped Sine wave	
Output Load		10kΩ / 10pF	
Oscillation M	Mode (Fundamental	
Supply Volta	nge	1.8~3.3V±5%	
Current Con	sumption	2.0mA Max	
	Vs. Over Temperature	±2.5ppm Max	
Frequency	Vs. Load (Load change ± 10%)	±0.2ppm	
Stability	Vs. Supply Voltage varied ± 5% at 25°C	±0.2ppm	
	Aging (at 25°C)	±1.0ppm / Year	
Frequency Tolerance	as 25°C after 2 Reflows with Typical Applied to Auto Frequency Control Pin	±2.0ppm	
Operating To	emperature Range	-40~+85°C	
Storage tem	perature range	-40~+85°C	
Output Volta	ige Level	0.8V _{P-P}	
Start-up Tim	e	2.0ms Max.	
Auto Freque	ncy Control (AFC)Range*	±7~±16ppm (1.4±1V)	
*AFC Range	e is selective and disable is acceptable.		

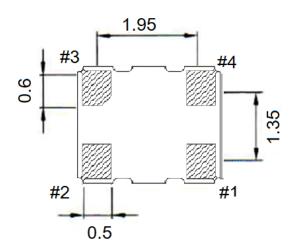
Ordering Information

KTC2520	26000M	<u>20</u>	<u>05</u>	0	<u>S</u>
Product Code	Frequency Range	Frequency	Frequency Stability	Voltage Control	Output Type
	26.000MHz	Tolerance	Vs. Temperature	0=no VC	S=Clipped Sine wave
		20=±2.0ppm	05=±0.5ppm	1=VC	
			20=±2.0ppm		

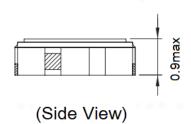
Dimension

Units:mm





(Bottom View)



Pin Connections				
Pin No.	Connection			
#1*	AFC or GND			
#2	GND			
#3	OUTPUT			
#4	Vdd			

* Pin # 1

Vcon(VC-TCXO)/GND(TCXO)

Enable /Disable (Stand-by function)